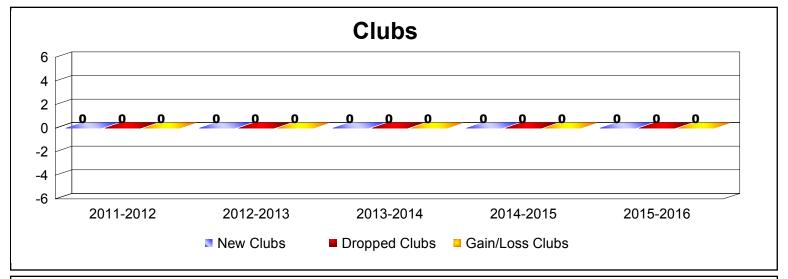
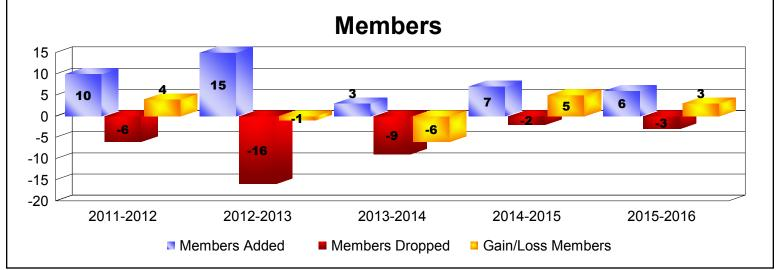
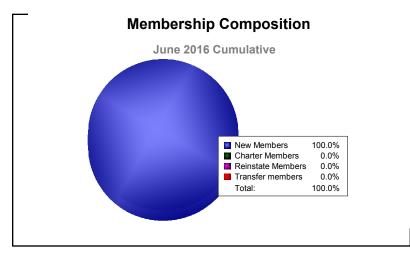
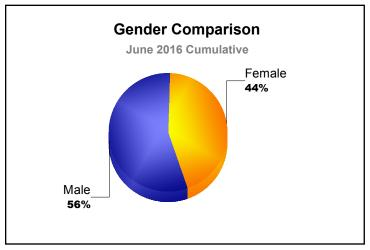
Year	New Clubs	Dropped Clubs	Gain/ Loss Clubs	New Members	Charter Members	Reinstate Members	Transfer Members	Total Member Added	Total Members Dropped	Gain/ Loss Members
2011-2012	0	0	0	8	0	2	0	10	-6	4
2012-2013	0	0	0	14	0	0	1	15	-16	-1
2013-2014	0	0	0	2	0	1	0	3	-9	-6
2014-2015	0	0	0	6	0	0	1	7	-2	5
2015-2016	0	0	0	6	0	0	0	6	-3	3
Average	0	0	0	7	0	1	0	8	-7	1





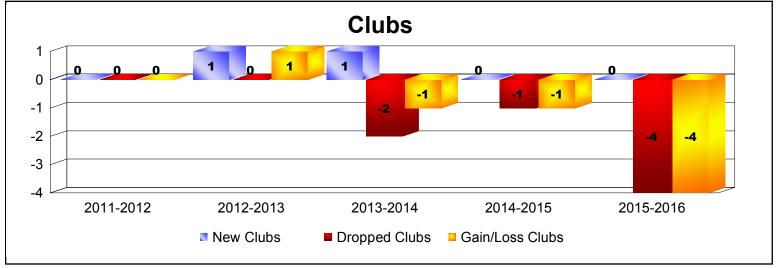


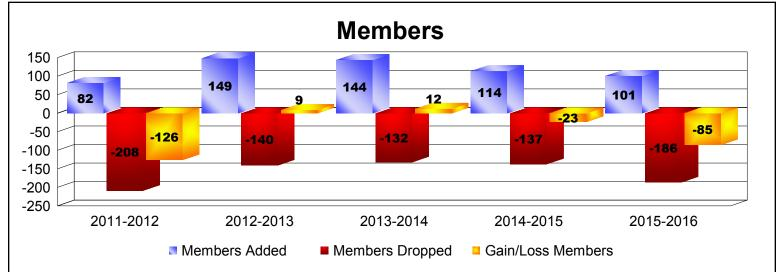


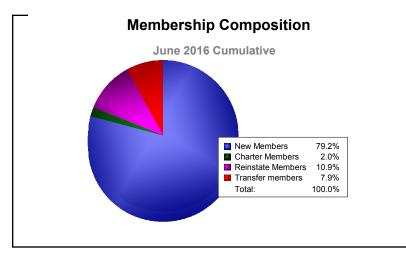
MBR0065 Page 1 of 2 9/15/2016 10:46:20AM

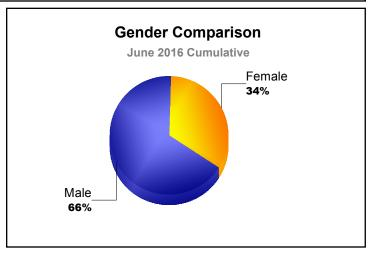
District 36 E OREGON As of June 2016 Cumulative

Year	New Clubs	Dropped Clubs	Gain/ Loss Clubs	New Members	Charter Members	Reinstate Members	Transfer Members	Total Member Added	Total Members Dropped	Gain/ Loss Members
2011-2012	0	0	0	69	0	8	5	82	-208	-126
2012-2013	1	0	1	100	30	11	8	149	-140	9
2013-2014	1	-2	-1	109	25	6	4	144	-132	12
2014-2015	0	-1	-1	100	7	4	3	114	-137	-23
2015-2016	0	-4	-4	80	2	11	8	101	-186	-85
Average	0	-1	-1	92	13	8	6	118	-161	-43









MBR0065 Page 2 of 2 9/15/2016 10:46:20AM